

positive profile



# BBSG-BCSG

### Joints BBSG/BCSG

#### **PRODUCT DESCRIPTION**

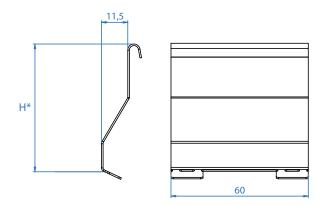


Bordertec joints for painted aluminum BBS and BCS models are more adjustable to installation.

Thanks to the new design, they can be installed even after the profiles are in place, allowing for greater flexibility in installation time and accuracy.

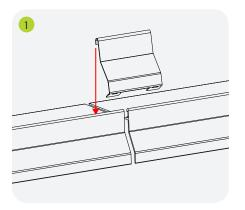
Once the Bordertec profiles are installed, hook the joints between the profiles. Fix them to the bottom edge of the borders by folding in the fastening tabs.

#### **TECHNICAL DRAWINGS**

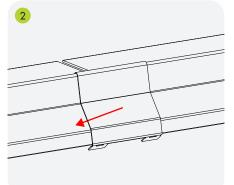


Art.	H* = mm
BBSG/BCSG 42	42
BBSG/BCSG 55	55
BBSG/BCSG 75	75
BBSG/BCSG 95	95

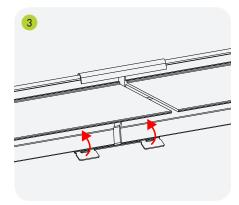
#### INSTALLATION INSTRUCTIONS



Place the upper side of the joint on the outer edge of the two profiles placed side by side.



Overlap the joint with the profiles to hide the gap between them.



Fold the two tabs on the lower edge of the joint to fix it.

## TECHNICAL FEATURES - BBSG/BCSG

Art.	H=42mm	H=55mm	H=75mm	H=95mm	pz
BBSG/BCSG 42	•	_	_	_	10
BBSG/BCSG 55	-	•	_	_	10
BBSG/BCSG 75	-	_	•	_	10
BBSG/BCSG 95	_	_	_	•	10

The updated junction will bear the inscription "NEW DESIGN" and will progressively replace the previous model, which is still valid and functional.

#### AVAILABLE FINISHES



Profilitec S.p.A. Via Scotte, 3 - 36033 Isola Vicentina (Vicenza), ITALY Tel: +39 0444 268311 e-mail: profilitec@profilitec.com (ITA)

Profilitec Corp. 472 Meeting Street, Suite C, No. 301 -Charleston, SC 29403, USA Ph: +1 855 290 9591 e-mail: customerservice@profilitec.com

